Tarrant County College

2019 Bond Program

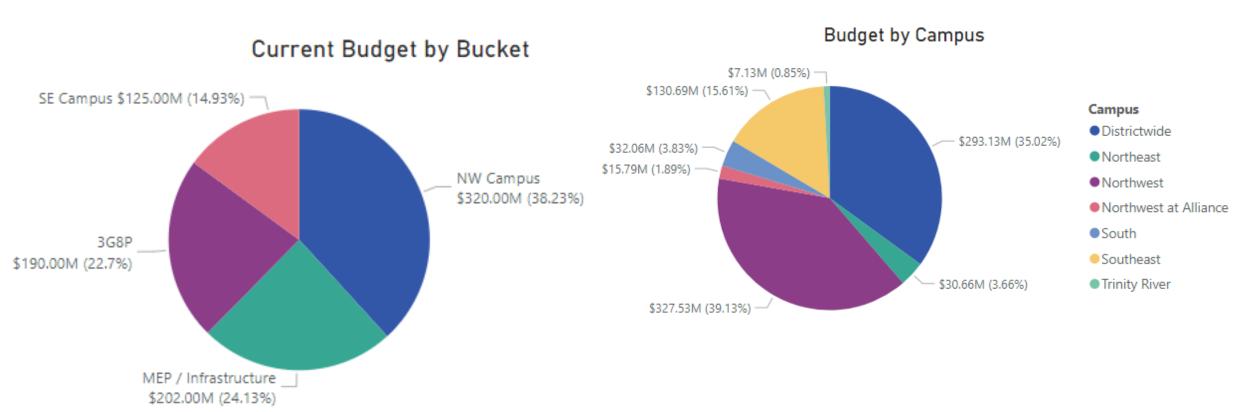
February 2021 Update

TCC Bond Program

- 1. Financial Summary
- 2. Program Updates
- 3. Website Update
- 4. Monthly Reports
- 5. Program Look-Ahead

Financial Summary

Bond Summary



\$825M Bond Budget

+\$12M ECHS NW Campus Funding **\$837M Total Budget**

Summary Statistics

- 110 Projects to Date
 - 47 either in Close-Out or Completed
 - 27 currently in Construction
 - 4 in **Bidding**
 - 29 in Planning or Design
 - 3 on hold
- \$129.8M (15.5%) Committed to Date (Contracts + Purchase Orders)
- \$60.02M (7.17% of Bond) Spent to Date

Bucket	# of Projects	Budget	Commitments	Spent to Date		
NW Campus	3	\$320M (\$308M + \$12M ECHS)	\$56.8M	\$18.64M		
SE Campus	1	\$125M	\$7.89M	\$1.32M		
MEP	97	\$202M	\$43.4M	\$30.52M		
3G8P	9	\$190M	\$21.6M	\$9.5M		

Program Updates

Construction Activities

NW Campus Program Update

■ GMP1:

- Demo WADM and wall top-out of NOC
- Sewer install at Utility Corridor

GMP2:

- NTP issued and pre-con held. Subcontract buyout ongoing
- Procuring building permit. Implementing SWPPP. Relocating student artwork.

GMP3:


- Bid Documents for Phase 2A complete
- Release to market, March 11

GMP4:

- Development of Bid Documents continues for Phase 2B
- Release to market, August 2

NW Campus











SE Campus Program Update

- Last Month Highlights
 - Schematic Design Workshop #2 conducted by Perkins & Will
 - Construction Manager Procurement:
 - Pre-Bid meeting held on February 5
 - Bids closed on March 2 13 bids submitted

MEP / Infrastructure Program Update

- Last Month Highlights
 - NE, South, and Trinity River Campus Project Validation Mini-Master Plan Work Sessions
 - Mini-Master Planning Scoping Review
 - Bond / Non-Bond Funding Project Reconciliation

3 Goals & 8 Principles Program Update

- Last Month Highlights
 - NW Campus Program 3G8P Lessons Learned Work Session
 - NW Campus Program 3G8P Onboarding Concepts Knowledge Transfer
 - Mini-Master Planning Scoping Review

Website Update

Screen Shots - https://sites.tccd.edu/bond/

Bond Website



2019 Bond Program Updates





Bond Website



Projects



Northwest Campus: Campus Re-Development



Southeast Campus: Southeast Campus Expansion



District Wide: Formal Learning and Formal Learning Tech Plus Classroom Upgrade



Southeast Campus: Emergency Power Upgrade - Generator



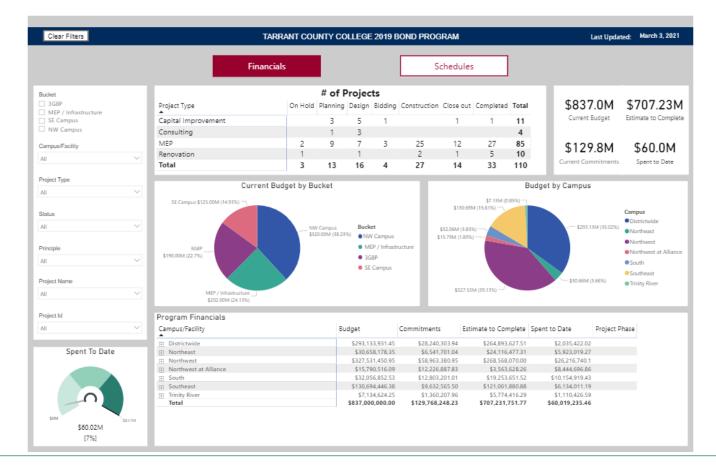
Southeast Campus: BAS Upgrades



Northwest at Alliance: OWTL AHU/VAV Replacements - Phase I

Dashboard/Reports

Open the Dashboard in a new tab (best for mobile users).



Monthly Reports

Summary and Individual Reports

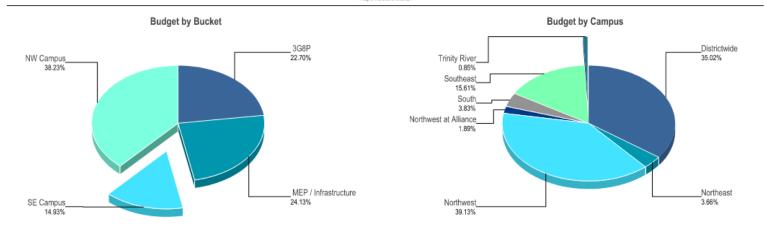
Bond Summary Report

TARRANT COUNTY COLLEGES Bond Capital Program JACOBS

Financial Summary Report







		BUDGET	COST COMMITMENTS						EXPENDITURES	
		Α	В	С	D=B+C	E	F=D+E	G=A-F	н	I=H/A
Description	Campus	Current Budget	Commitments	Approved Changes	Total Committed	Pending Changes	Projected Costs	Estimate To Complete	Cost To Date	% Expended
3G8P										
Bucket - 3G8P Holding	Districtwide	149,653,508	0	0	0	0	0	149,653,508	0	0.00%
District Wide - Bond Program Manager Firm	Districtwide	7,781,919	7,781,919	0	7,781,919	0	7,781,919	0	334,875	4.30%
ESEE 21st Century Classroom Upgrades	Southeast	143,830	147,732	-3,902	143,830	0	143,830	0	143,830	100.00%
Formal Learning and Formal Learning Tech Plus Classroom Upgrade	Districtwide	8,494,245	278,080	0	278,080	0	278,080	8,216,165	0	0.00%
OWTL Corporate Services 3rd Floor Renovation	Northwest at Alliance	7,738,470	4,473,543	-109,749	4,363,794	0	4,363,794	3,374,676	2,712,407	35.05%
OWTL Welding Lab	Northwest at Alliance	4,404,841	4,369,571	0	4,369,571	0	4,369,571	35,269	2,251,817	51.12%
SACD_1403_1406_1407_1411_21st Century Classroom Upgrades	South	456,837	467,973	-11,136	456,837	0	456,837	0	456,837	100.00%
SELE Building Renovation	South	7,095,000	484,143	0	484,143	0	484,143	6,610,857	42,660	0.60%
STEC Welding Lab	South	3,500,000	3,501,607	-134,558	3,367,049	0	3,367,049	132,951	3,365,579	96.16%
Wayfinding and Signage Program	Districtwide	500,000	164,081	0	164,081	0	164,081	335,919	0	0.00%

Individual Project Reports (all projects >\$1M budget)

89,504,817

9,845,000

6,250,000

120,419,419

2000 Hard Costs

4000 Project Contingency

3000 FF&E

Total:

4,850

3,307,096



4,850

4,850

3,307,096

89,499,967

9,845,000

6,250,000

117,112,323.00

4,850

1,121,725

0.01%

0.00%

0.00%

0.93%

Program Look-Ahead

NW Campus Program

- March:
 - Phase 2A 100% Construction Documents & Release for Bid (GMP3)
 - Diversity Outreach Event (GMP 3)
- April:
 - Continue Utility Corridor and NOC Construction (GMP1)
 - Receipt of Bids (GMP 3)
- May:
 - Complete Utility Corridor & NOC (GMP1)
 - Phase 2B 50% Progress set issued (GMP4)
- June:
 - Phase 2A construction GMP3 / Issue contract to Skanska
 - Board approval est. June 2021; construction through April 2023

SE Campus Program

- March:
 - Perkins & Will to conduct follow up design workshops
 - Chancellor briefing on Schematic Design
- May:
 - SE Campus Schematic Design Phase complete / Board briefing

MEP / Infrastructure Program

- March:
 - Continue Master Planning efforts for project scope, schedule, and budget validation
- May:
 - Final Master Planning Report submission

3G8P Program

- March:
 - Continue Master Planning efforts for project scope, schedule, and budget validation
 - Develop Project Transition/Activation Process, including Move Coordination,
 Furniture Procurement and IT/AV Procurement and Installation
- May:
 - Final Master Planning Report submission

Smart Buildings Digital Roadmap

- April:
 - Status report by Intelligent Buildings on Sustainability Plan strategy and Digital Roadmap
- May:
 - Smart Buildings Network/PoE Report Out by Intelligent Buildings
 - Master Plan presentation by Intelligent Buildings on Sustainability Plan strategy and Digital Roadmap

Thank You



